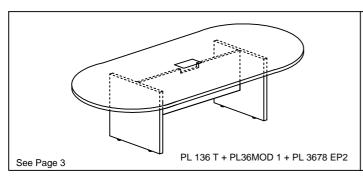
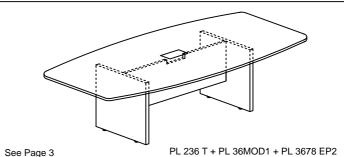


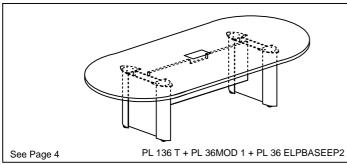
### RACE TRACK/BOAT SHAPE CONFERENCE TABLE

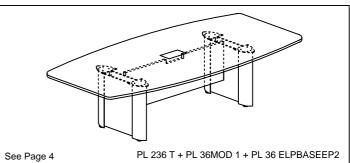
Thank you for purchasing the Performance Race Track / Boat Shape Conference Table.

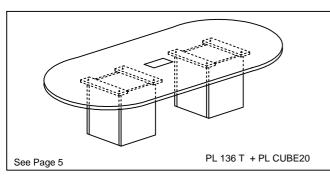
Please follow these instructions for easy assembly.

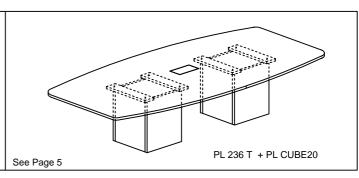




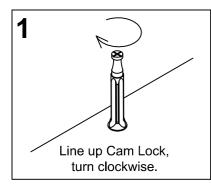


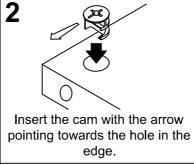


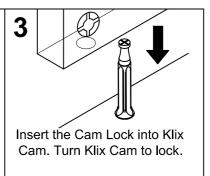




#### KLIX CAM INSTRUCTIONS







## **IMPORTANT NOTE:**

- Place all wooden parts on a clean and smooth surface such as a rug or carpet to avoid the parts from being scratched.
- Check to be sure that you have all parts and hardware.
- Remove all wrapping materials, including staples & packing straps before you start to assemble.
- Do not tighten all screws/bolts until all completely assembled.
- Keep all hardware parts out of reach of children.

