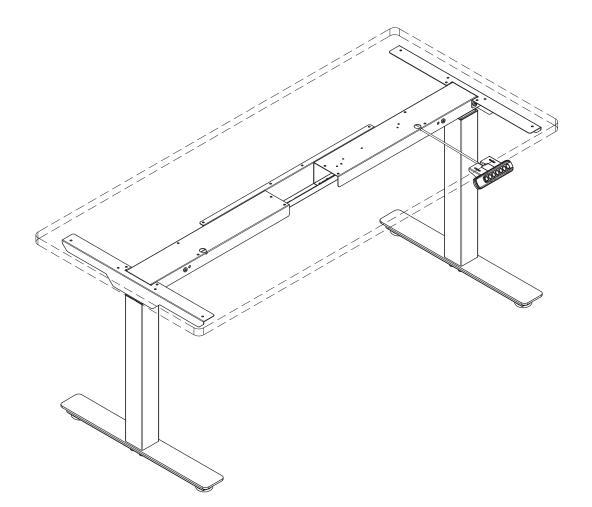
Before assembly, please remove all parts from the carton, verifying that you have the correct quantities, and read all the instructions.



\mathbf{A} ATTENTION \mathbf{A}

Ensure all bolts and screws are tightened, check bolts and screws every 6 months. If any parts are missing, broken, damaged or worn, stop use of product until repairs have been made using factory authorized parts. Failure to follow these warnings may result in injury. 1 of 4

PERFORMANCE

FURNISHINGS

 \mathbb{P}

No.

а

b

С

d

е

f

g

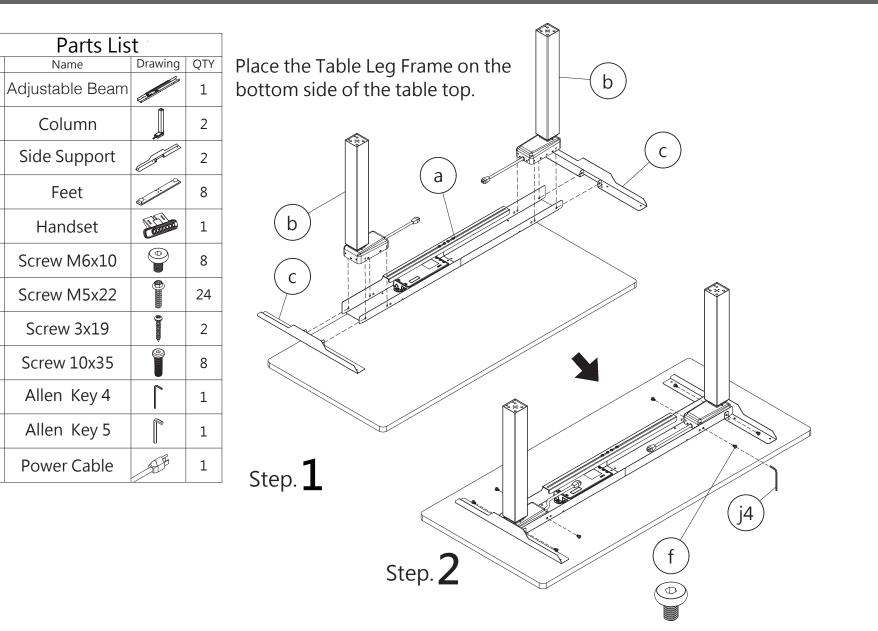
h

i

j4

j5

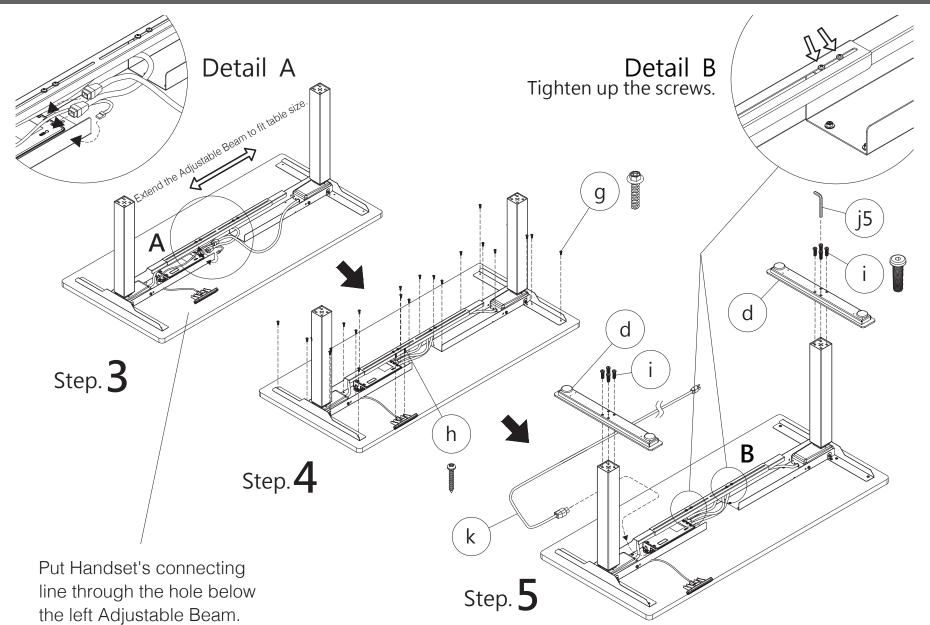
k



RFORMA

 \mathbb{P}







% Important ※

Reset the table before use :

- 1. Press and hold $\land \& \lor$ for more than 3 seconds.
- 2. Continue pressing both buttons until both columns are in the lowest position.
- 3. The table will rebound 2-5mm. 4. Release the buttons, now the table is operational. ++A = 2345Step. 6